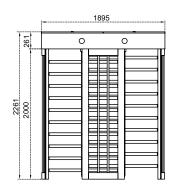

CAME TOZAK

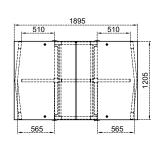
TECHNICAL SPECIFICATIONS



Dimensions (mm)







Technical Features

Place of Use Indoors, outdoors

Operating Temperature, Humidity

-20°C/+68°C (opt. -50°C with heater positive), RH 95% non-condensing.

Operating Intensity

100%, 7/24 use.

Built on main carriers and supported with pipe beams on sides, consisting of waterproof and protected top lid, mechanical compartment side panels and completely closed ceiling. Can be completely disassembled.

A pair of four-section rotors (90°), each having 10+10 (11+11 in optional 2120 mm clear passage height) one by one demountable

Optionally complies with UK H&S regulation of ≤98 mm gap between upright profiles.

Body / Arm Features

Combination options with different material choices:

	BT 402 D	BT 402 D-25	BT 402 D-100
Body	Electrostatic powder coating on hot-dip galvanized steel	Electrostatic powder coating on hot-dip galvanized steel	304 grade (opt. 316 grade) stainless steel
Arms	Electrostatic powder coating on hot-dip galvanized steel, Ø42x2,5 mm.	304 grade (opt. 316 grade)* stainless steel, Ø40x2,0 mm.	304 grade (opt. 316 grade)* stainless steel, Ø40x2,0 mm.

(*) Finishing: Satine brushed (opt. electrostatic powder coating on stainless steel).

Indicators / Illumination : 110/220V AC 50/60 Hz. (±10%), 24V DC. **Operating Voltage** Power

Consumption : ~16,2W at stand-by, during passage ~7,6+7,6W (varies according to the options and accessories used)

System operates bi-directionally (entry-exit).

Operating modes can be adjusted through the buttons and screen on the control card. **Operating Modes**

Entry - exit controlled Entry controlled, exit free Entry free, exit controlled

Single input both directions use Entry - exit free

Operating System Electromechanical manual operation (opt. electromechanical motorized operation).

All functions, parameters and operating modes can be adjusted through the buttons and screen on the control card.

All inputs are opto-coupler protected.

Control System Controllable by dry contact (ground control).

Compatible with all kinds of access control device.

Optional RS232, RS485 or TCP/IP module is available.

Passage capacity (manual) : max. 96 cycle/min. Nominal : ~50 pass/min. Flow Rate Passage capacity (motorized): max. 80 cycle/min. Nominal: ~40 pass/min.

(nominal passage rate can change depending on the access control system utilized)

System allows free passage (entry-exit) in both directions (fail safe). Works compatible with fire warning and similar systems. At the end of **Emergency Mode** an emergency situation, system returns to its normal operating mode.

System allows free passage (entry-exit) in both directions (fail safe). Optionally, can be set (fail secure) as; entry-exit locked, entry free-exit **Power-off Situation** locked, or entry locked-exit free. Free passage in chosen direction by manual override key in fail secure option is available

Weight ~460 kg

Optional Features and Accessories

Motor driven unit, wireless remote control (receiver-transmitter), manual control, manual override key (with fail secure option), counter (with/without reset), card reader mounting bracket, passage completion sensor, contactless passage sensor (for motorized models), heater positive, canopy, bottom plate (standard or for forklift handling), battery back-up, 316 grade stainless steel, RS232-RS485-TCP/IP modules, limiter, 2120 mm clear passage height, mechanics compartment accessibility from the ceiling, different color choices, compliance with UK H&S regulation of ≤98 mm gap between upright profiles